
220 S Elm Street

Spokane, WA 99201

Multifamily Property For Sale



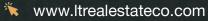
Presented By:

Ryan Towner | Broker 509.481.0373 ryan@ltrealestateco.com

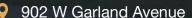
Dallas Lightner | Broker 509.315.8720 dallas@ltrealestateco.com

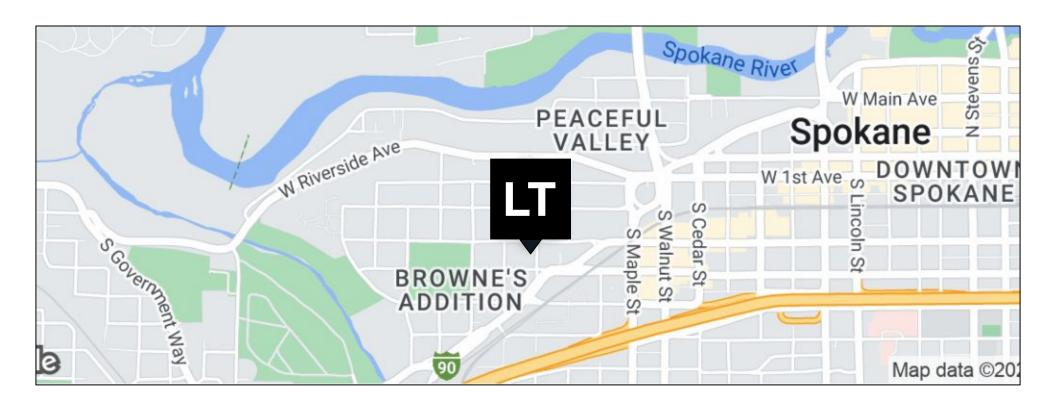
Derek Raivio | Broker 360.518.9381 derek@ltrealestateco.com











Property Highlights

- 14 Studio Units
- Located in Historic Browne's District
- Close to Restaurants & Shopping
- **Updated Units**
- Brick Exterior & Vinyl Windows
- 8 Units Leased by Volunteers of America
- *Sellers are Licensed Brokers in Washington State

Offering Summary

Sale Price: **\$1,550,000**

Number of Units: 14

Lot Size: 9,569 SF

Building Size: 5,320 SF

NOI: \$104,264.26

Cap Rate: 6.73%

Ryan Towner | Broker

PHOTOS







FINANCIALS

		Actual/Curi	rent		
Units	14		Annually	Monthly	Defirition
Gross Income (Cu	іпені)		\$1 41. 180.00)	\$11,765.00)	
Vacancy (\$%)			(\$4 23 5, 40)	\$35.2.95)	
Adjusted Gross			\$136,944,60)	\$11.412.05)	
Other Income			\$12 000 00)	\$1,000,00)	Non Refundable Fees, Pet Rent, Utility Income, Laundry Income, Lab
Gross Operating In	n com e		\$1 48 944.60)	\$1 2 41 2 65)	
Expers es					
Insurance			(\$2 482 44)	\$206.87)	
Utilities			\$14 57 0 22)	\$1,214,19)	
Tax es 2023			\$12 291.00)	\$1.024.25)	
Management			(\$8 93 6, 68)	\$705,90)	
Repairs/Reserves			(\$4 000 00)	(\$333.33)	
MISC			(\$2 400 00)	\$200.00)	Landscaping Cleaning General Admin
Tot al			(\$44 680 34)	\$3,723,36)	in 18 33 - 35
Percent of GOI			30.003		
NOI			\$104,204.26	\$8 688 69)	
Cap Rate			0.73%		
SalePrice			\$1,55 0,000.00		
Price/Unit			\$110714.29)		
Rent Roll					
Unit	# of Beds	Rent	Deposit	Lease Exp	Ţ
1	8	\$7.65.00	\$595.00	MTM	†

	Profor	ma	
Units	14	Annually	Monthly
Gross Income (6	Curr ent)	\$163,800,00)	\$13,650.00
Vacancy (3%)		\$4 91 4.00)	\$409.5¢
Adjusted Gross		\$158 886.00)	\$13,240.5 ¢
Other Income		\$4 000 00)	\$500.00
Gross Operating	glncome	\$164 886.00)	\$13.74 0.5d
Expenses			
Insurance		\$2 482 44)	\$ 205.87)
Utilities		(\$1.4.892.00)	\$1, 241, OC
Taxes		(\$1.2.291.00)	\$1,024,25)
Management		(\$9.893.16)	\$819.00
Repairs/Reserve	÷s	\$4 000 00)	\$333.33)
MISC		\$2 400.00)	\$200.00
Total		(\$45, 95 8, 60)	\$3,829,88
Percent of GOI		27.87	
NOI		\$118,927.4Q	\$9.910.62
Future Value	Cap Rate 5.75%	\$2,008,302.01)	
Price/Unit		§147.735.9 0)	

Unit	# of Beds	Rent
1	8	\$975.00
2	8	\$975.00
3	8	\$975.00
4	8	\$975.00
5	8	\$975.00
6	8	\$975.00
7	8	\$975.00
8	8	\$975.00
9	8	\$97.5.00
10	8	\$975.00
11	8	\$97.5.00
12	8	\$975.00
13	8	\$975.00
14	8	\$975.00

Unit	# of Beds	Rent	Deposit	Lease Exp
1	8	\$7.65.00	\$595.00	MTM
2	8	\$900.00	\$1, 800,00	1 2/3 1/23
3	8	\$7.50.00	\$0.00	MTM
4	8	\$900.00	\$1,800.00	11/30/23
5	8	\$900.00	\$1,800.00	11/30/23
6	8	\$800.00	\$475.00	MTM
7	8	\$900.00	\$1,800,00	0.000000
8	8	\$900.00	\$1,800.00	3/31/24
9	8	\$7.50.00	\$695.00	MTM
10	8	\$7.50.00	\$595.00	MIM
11	8	\$900.00	\$1, 800,00	11/30/23
12	8	\$900.00	\$1, 800,00	2/29/24
13	8	\$900.00	\$1,800,00	11/5/23
14	8	\$7.50.00	\$1, 290,00	MTM

VOLUNTEERS OF AMERICA

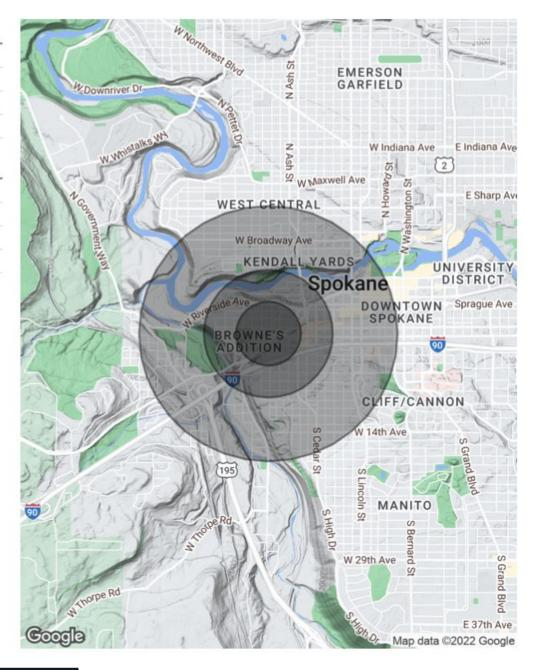
Volunteers of America (VOA) is one of the nation's largest human service organizations with over 16,000 professionals dedicated to helping those in need. Founded in 1896, VOA has spent over 125 years helping individuals and communities including disabled adults, at-risk youth, veterans and teen parents. VOA operates in over 46 states and serves over 1.5 million people per year.

VOA of Eastern Washington and Northern Idaho dedicate themselves to helping those in need rebuild their lives and reach their full potential. VOA offers a wide variety of innovative programs for every situation, including mental health, housing, and emergency support. The Eastern Washington and North Idaho branch has been serving our Community since the late 1800's.

DEMOGRAPHICS

POPULATION	0.25 MILES	0.5 MILES	1 MILE
Total Population	1,291	4,308	13,810
Average Age	32.1	32.8	38.0
Average Age (Male)	33.7	34.1	38.3
Average Age (Female)	29.7	33.2	38.7
HOUSEHOLDS & INCOME	0.25 MILES	0.5 MILES	1 MILE
Total Households	1,141	3,248	9,239
# of Persons per HH	1.1	1.3	1.5
Average HH Income	\$37,874	\$44,283	\$47,241
Average House Value	\$44,519	\$115,330	\$178,062

^{*} Demographic data derived from 2020 ACS - US Census



Disclaimer

All materials and information received or derived from LT Real Estate & Property Management its directors, officers, agents, advisors, affiliates and/or any third party sources are provided without representation or warranty as to completeness, veracity, or accuracy, condition of the property, compliance or lack of compliance with applicable governmental requirements, developability or suitability, financial performance of the property, projected financial performance of the property for any party's intended use or any and all other matters.

Neither LT Real Estate & Property Management its directors, officers, agents, advisors, or affiliates makes any representation or warranty, express or implied, as to accuracy or completeness of the any materials or information provided, derived, or received. Materials and information from any source, whether written or verbal, that may be furnished for review are not a substitute for a party's active conduct of its own due diligence to determine these and other matters of significance to such party. LT Real Estate & Property Management will not investigate or verify any such matters or conduct due diligence for a party unless otherwise agreed in writing.

EACH PARTY SHALL CONDUCT ITS OWN INDEPENDENT INVESTIGATION AND DUE DILIGENCE.

Any party contemplating or under contract or in escrow for a transaction is urged to verify all information and to conduct their own inspections and investigations including through appropriate third-party independent professionals selected by such party. All financial data should be verified by the party including by obtaining and reading applicable documents and reports and consulting appropriate independent professionals. LT Real Estate & Property Management makes no warranties and/or representations regarding the veracity, completeness, or relevance of any financial data or assumptions. LT Real Estate & Property Management does not serve as a financial advisor to any party regarding any proposed transaction. All data and assumptions regarding financial performance, including that used for financial modeling purposes, may differ from actual data or performance. Any estimates of market rents and/or projected rents that may be provided to a party do not necessarily mean that rents can be established at or increased to that level. Parties must evaluate any applicable contractual and governmental limitations as well as market conditions, vacancy factors and other issues in order to determine rents from or for the property.

Legal questions should be discussed by the party with an attorney. Tax questions should be discussed by the party with a certified public accountant or tax attorney. Title questions should be discussed by the party with a title officer or attorney. Questions regarding the condition of the property and whether the property complies with applicable governmental requirements should be discussed by the party with appropriate engineers, architects, contractors, other consultants and governmental agencies. All properties and services are marketed by LT Real Estate & Property Management in compliance with all applicable fair housing and equal opportunity laws.



